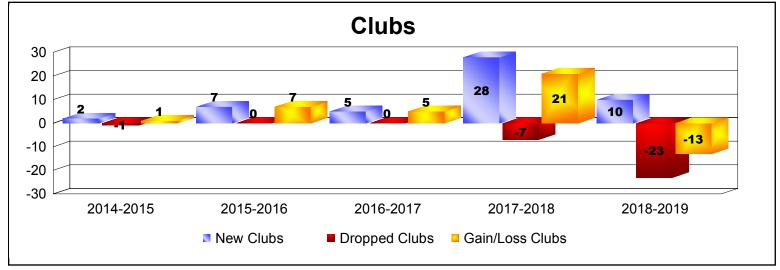
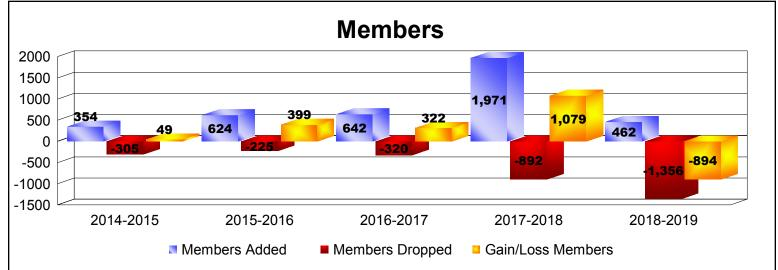
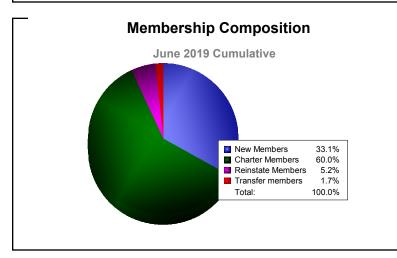
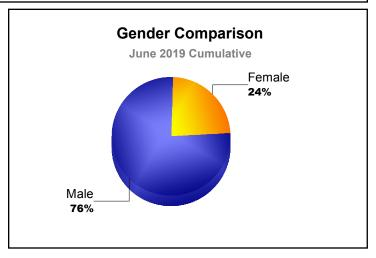
District 3234H2 As of June 2019 Cumulative

| Year | New Clubs | Dropped Clubs | Gain/ Loss Clubs | New Members | Charter Members | Reinstate Members | Transfer Members | Total Member Added | Total Members Dropped | Gain/ Loss Members |
|-----------|--------------|------------------|------------------------|----------------|--------------------|----------------------|---------------------|--------------------------|-----------------------------|--------------------------|
| 2014-2015 | 2 | -1 | 1 | 267 | 50 | 26 | 11 | 354 | -305 | 49 |
| 2015-2016 | 7 | 0 | 7 | 380 | 188 | 38 | 18 | 624 | -225 | 399 |
| 2016-2017 | 5 | 0 | 5 | 463 | 143 | 16 | 20 | 642 | -320 | 322 |
| 2017-2018 | 28 | -7 | 21 | 1067 | 700 | 188 | 16 | 1971 | -892 | 1079 |
| 2018-2019 | 10 | -23 | -13 | 153 | 277 | 24 | 8 | 462 | -1356 | -894 |
| Average | 10 | -6 | 4 | 466 | 272 | 58 | 15 | 811 | -620 | 191 |









MBR0065 Page 1 of 1 10/3/2019 3:10:40PM